

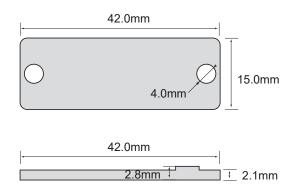
SMART RFID TAG Rhino HT-HTP 4215



A High Temperature RFID tag optimized for metal substrates that has the ability to survive high temperatures of 280°C for 50 minutes, 250°C for 150minutes. With a rugged encapsulation, this RAIN (UHF) RFID tag is ready for deployment in a variety of applications without compromising read range performance. This High Temperature RFID Tag is an ideal solution for applications where surviving excessive heat in challenging environments is needed.

PHYSICAL SPECIFICATION

Tag Material	PTFE
Tag Dimensions	42 x 15 mm, (Hole: D 4mm x 2) 1.65 x 0.59 in, (Hole: D 0.16in x 2) T:2.1mm without IC bump, 2.8mm with IC bump T:0.082in without IC bump, 0.11in with IC bump
Mounting Method	Screw
Weight	2.2 gms
Delivery Format	Single Pieces



RF SPECIFICATION	
Mode of Operation	Passive
Device Type	Plastic Hard Tag
Air Interface Protocol	EPC Class1 Gen2, ISO18000-6C
Operational Frequency	(US) 902-928MHz, (EU) 865-868MHz
ІС Туре	Alien Higgs 4
Memory Configuration	EPC 128bits, USER 128bits, TID64bits
Write Cycle Endurance	100,000
Data Retention	Upto 50 years
Applicable Surface Materials	Metallic surfaces
Read Range (Fixed Reader)	ETSI : On metal upto 4.5m FCC : On metal upto 5.5m

Operating Temperature	
Withstands Exposure To	
Peak Temperature	
Recommended Application Temperature	
Nater Resistance (IP Rating)	
deal Storage Condition	
Expected Lifetime	
Withstands Exposure To Peak Temperature Recommended Application Temperature Water Resistance (IP Rating) deal Storage Condition	

PRODUCT INSTALLATION



Pre-encoding

• Customer specific encoding of EPC



Part Number

- RF.HT-HTP.4215.ETSI.H4
- RF.HT-HTP.4215.FCC.H4

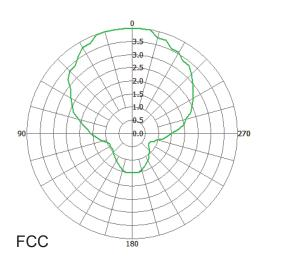


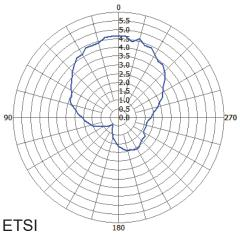
The tag can be attached to the surface using the following fixing methods

• Mechanical Fixing:

Achieved by using a screw and is a recommended for environments that involve high mechanical stress. During fixing make sure there is no air gap left in between the metal surface and tag.

RADIATION PATTERN (ETSI & FCC)





READ RANGE GRAPH (ETSI & FCC)

2-1.5-1-0.5-0-800

810

820

830

840

850

860

870

880

890

Frequency (MHz)

900

910

9<u>2</u>0

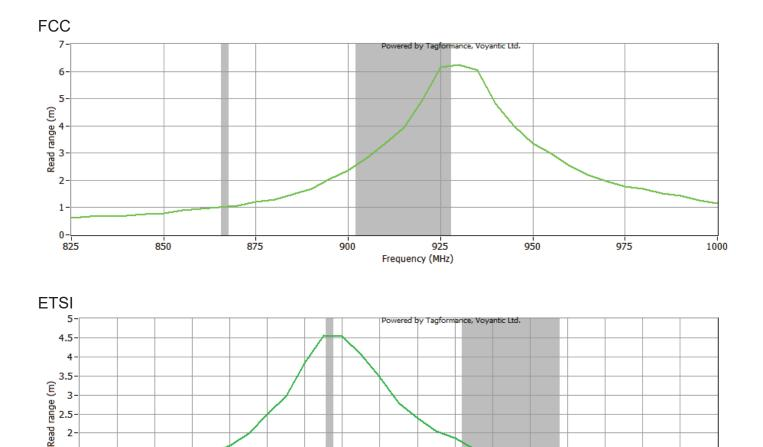
930

940

950

960

970





ΙοΤ

** The indicated read range values are measured in our laboratory testing environment, where antennas with optimum directivity are used with maximum allowed operating power. Different surface materials and environments may exhibit different results.